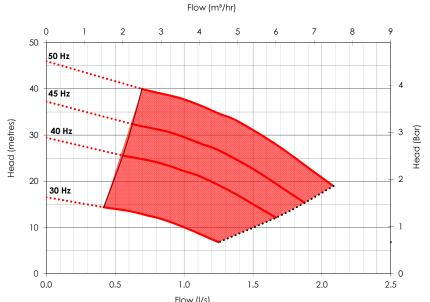
WX1-5040-490.A

Product Description

Dutypoint Systems WRAS Approved ScubaTANK – Combined storage tank and variable speed single pump booster set package featuring ultra-quiet constantpressure operation. Free-standing unit comprising an insulated tank with approximately 490 litres actual storage, stainless steel multistage submersible pump, inverter drive, smart tank level control system and common fault VFC. High level alarm is included within the common fault VFC as standard. Unit also includes isolation and non-return valve and pressure vessel and a 1.0 Inch high flow failsafe close motorised inlet ball valve.

AS	WRAS Approved, All ScubaTANKs in the range have full WRAS (VVD.S. A. 2003200)
WRAS	approval. (WRAS Approval Number 2003810)
_	Live tank level display
Control System	Common fault volt free contact, which includes alerts from
	pump fault, low water level and high water level.
	Ability to adjust tank usage volume via the controller keypad
	Anti-Seize technology which rotates all pumps during low or
Protection	zero usage and prevents the pumps from seizing up.
	Low Water Protection technology which deactivates the
	pumps if there is no water in the break tank, protecting against
	dry running.
Variants	Remote Mounted Panel Variant .
	Provides wall mounting options with the Vessel supplied loose
	for downstream installation.
	Half Split Variant
	Enables to the ability to split the ScubaTANK in half. This
	enables easy access for low door ways and tight spaces on
	route to its final installation location.
	*please refer to separate information sheets for further details on these variant options
	please refer to separate information sheets for further details on these variant options

Set Performance





Specification



1"
1.25"
2.1 l/s
3.9 bar
4.5 bar
10 bar
Variable
IP54
0.75 kW
TBA
1 x [12]
23 °C

*For high temperature application please contact the office.

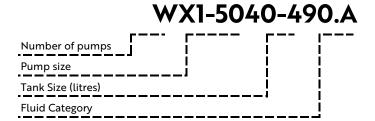


Document # DOC-11606

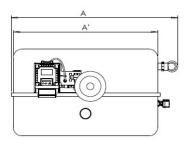
Electrical Data

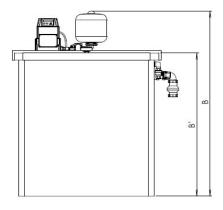
WX model Codes

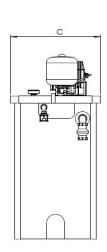
Voltage/Phase/Frequency	230/1/50
Operating speed range	30 - 50Hz
Per pump Current @ Full Load	5 A
Total Current @ Full Load	5 A

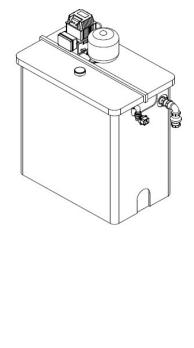


Technical Drawing









Drawing dimensions

Dimension A	1138
Dimension A'	950

Dimension B	1662
Dimension B'	1240
Dimension C	750







